

Linagliptin is associated to increased treatment adherence and satisfaction in elderly outpatients with diabetes and advanced chronic kidney disease

Franco Gregorio,¹ Eleonora Guerrini,² Daniele Gregorio,³ Giorgio Montecchiani¹

¹Department of Metabolic Diseases and Diabetology, E. Profili Hospital, Fabriano (AN); ²Department of Nephrology and Dialysis, E. Profili Hospital, Fabriano (AN); ³Bachelor student of Clinical Psychology, Alma Mater Studiorum, University of Bologna, Italy

Abstract

The treatment of diabetes in frail elderly patients with decreased renal function is challenging and insufficiently supported by evidence. Due to their good tolerability and low hypoglycemic risk, oral dipeptidyl peptidase-4 (DPP-4) inhibitors have emerged as a reasonable option for glycemic control in the elderly. The aim was to evaluate the efficacy and safety of linagliptin, a long acting, oral DPP-4 inhibitor with a predominantly nonrenal elimination route, in elderly patients with severe chronic kidney disease (CKD). This was a retrospective, observational study in outpatients with type 2 diabetes and advanced-stage CKD (estimated glomerular filtration rate <30 mL/min per 1.73 m²) referring to a diabetes clinic in Italy. Patients were switched from basal insulin to oral linagliptin 5 mg once daily and observed for 14 months. Assessed variables included glycemic control (HbA1c target, 7.5%-8.0%), adherence to treatment (Morisky questionnaire) and patient satisfaction (diabetes treatment satisfaction questionnaire). Adverse events, including hypoglycemic episodes, were also recorded. Thirty patients [mean (±standard deviation) age 70.2 (±8.2) years, HbA1c 7.6% (± 0.3) , fasting blood glucose 173.9 (± 23.5) mg/dL] with type-2 diabetes and advanced CKD were included. The switch to linagliptin did not affect significantly glycemic control, was well tolerated and associated with a reduction in hypoglycemic episodes. Adherence to treatment was better with linagliptin than basal insulin and patient satisfaction significantly improved after switching. Linagliptin appears as a valid option for glycemic control in elderly diabetes patients with severe CKD in treatment with low-dose insulin. However adequately designed longterm studies are needed to confirm these findings.

Introduction

Diabetes largely affects the elderly population, with a prevalence of approximately 25%.1-3 According to an analysis performed by the Italian Association of Clinical Diabetologists (AMD), 60% of the 414.814 patients with type 2 diabetes who referred to national diabetes centers in 2009 were older than 65 years.⁴ Treatment of elderly patients with diabetes is challenging because of the high prevalence of comorbidities, diabetes complications, polypharmacy and frailty.² In addition geriatric syndromes including cognitive dysfunction, functional impairment, depression, falls with fractures and persistent pain may negatively affect health outcomes and self-care abilities.^{5,6} The substantial under-representation of patients older than 65 years in randomized clinical trials regarding glucose-lowering treatments and thus the lack of evidence guiding therapeutic decisions is an additional issue in the management of diabetes in this age group.

Diabetes is one of the main causes of chronic kidney disease (CKD), a common diabetesrelated complication in elderly patients.7 Besides being associated with higher mortality and impaired quality of life, CKD increases the risk of hypoglycemia by contributing risk factors such as altered drug metabolism, drugdrug interactions, albuminuria, autonomic neuropathy, anorexia, malnutrition, infections, associated cardiac and hepatic disease and impaired renal glucose release.8 Hypoglycemia, in turn, has detrimental effects also on cardiovascular disease and cognitive functions.^{5,9} CKD further complicates diabetes treatment.^{7,10} Effective glycemic control delays the deterioration in kidney function,11 however many glucose-lowering medications are contraindicated or require dose adjustments in elderly diabetes patients with renal impairment.¹² In the elderly, glucose lowering therapies, even when aimed at a carefully tailored glycemic target, may result in adverse events, including hypoglycemia and hypotension. The attitude of older patients towards treatment and their preferences should be also taken into account when selecting a treatment.5 Indeed a priority for many elderly patients is the maintenance of their independence, self-care ability and quality of life.¹³ As a consequence, especially in older patients, diabetes treatment should be tailored to individual needs and expectations.5 This is partly reflected in current national and international guidelines for the management of diabetes, which recommend the use of individualized glycemic targets in the elderly to optimally balance potenCorrespondence: Franco Gregorio, Department of Metabolic Diseases and Diabetology, E. Profili Hospital, via S. Scala 26, 60044 Fabriano (AN), Italy.

Tel.: +39.0732.707201. E-mail: franco.gregorio@sanita.marche.it

Key words: Chronic kidney disease; adherence; diabetes; dipeptidyl peptidase-4 inhibitor; linagliptin; renal impairment.

Acknowledgments: we thank Health Publishing & Services Srl who provided medical writing assistance. This service is supported by an unrestricted grant from Boehringer Ingelheim and Eli Lilly.

Contributions: FG and DG, principal investigators of the study. All the authors contributed equally.

Conflict of interest: the authors declare no conflict of interest.

Received for publication: 5 August 2016. Revision received: 31 August 2016. Accepted for publication: 6 September 2016.

This work is licensed under a Creative Commons Attribution-NonCommercial 4.0 International License (CC BY-NC 4.0).

©Copyright F. Gregorio et al., 2016 Licensee PAGEPress, Italy Geriatric Care 2016; 2:6220 doi:10.4081/gc.2016.6220

tial benefits and risks of treatment.^{2,14-16} While the general target of glycated hemoglobin (HbA1c) levels <7% might be still reasonable for certain elderly patients, less stringent targets (*e.g.*, HbA1c <7.5%-8.0%) might be more appropriate for frail, older patients, including those with severe CKD.^{2,14,15,17}

Dipeptidyl peptidase-4 (DPP-4) inhibitors have emerged in recent years as a class of oral glucose-lowering agents suitable for elderly patients, since they are generally well tolerated, have a low risk for hypoglycemia and lack significant drug interactions.^{2,14,18,19} DPP-4 inhibitors stimulate the release of insulin in a glucose-dependent manner by counteracting the inactivation of incretins.^{18,20} Linagliptin is a potent, long-acting DPP-4 inhibitor approved for the treatment of type 2 diabetes mellitus as monotherapy or as combination therapy with other oral antidiabetic agents or insulin.21 Unlike the other DPP-4 inhibitors, linagliptin is eliminated mainly by routes other than the renal pathway: it can thus be administered even to patients with renal impairment with no dose adjustments.22,23

In phase 3 studies in patients with type 2 diabetes aged up to 80 years, linagliptin showed clinically relevant glucose-lowering effects, with a low frequency of hypo-glycemia.^{24,28} In a recent 24-week, randomized,



placebo-controlled trial in patients aged \geq 70 years, linagliptin (5 mg once daily) in addition to the existing glucose-lowering treatment was associated with a clinically meaningful improvement in glycemic control;³ notably, the efficacy of linagliptin was not influenced by age, renal impairment, or diabetes duration.

The main goal of this retrospective observational study was to evaluate the efficacy and tolerability of linagliptin in low-dose insulintreated type-2 elderly diabetes patients with advanced CKD after switching from basal insulin. Adherence to treatment and treatment satisfaction were also investigated.

Materials and Methods

Study design and patients

This was a retrospective observational study, which involved elderly outpatients with type 2 diabetes and advanced CKD [estimated glomerular filtration rate (eGFR) <30 mL/min per 1.73 m², according to the modification of diet in renal disease equation] referring to an antidiabetic unit in Italy [SSD di Malattie Metaboliche e Diabetologia, Ospedale 'E. Profili', Fabriano (AN), Italy]. All patients were previously treated with low-dose basal insulin (<20 U/day). When linagliptin became available in Italy, patients were switched to oral linagliptin, 5 mg once daily, as monotherapy and then observed for 14 months. Linagliptin treatment was initiated according to the licensed indication and to the Italian guidelines for the management of patients with diabetes.^{14,21} The primary objective of the study was to evaluate the efficacy of linagliptin in lowering plasma glucose and HbA1c levels. The secondary objective was to determine safety of linagliptin and patient adherence and satisfaction with the new treatment.

Treatment

Before switching to linagliptin, patients had been in treatment with low-dose basal insulin (<20 U/day). Patients were switched to oral linagliptin (Trajenta®, Boehringer Ingelheim International GmbH, Ingelheim am Rhein, Germany) 5 mg/day, because other oral hypoglycemic drugs are contraindicated or not recommended in elderly diabetes patients with severe CKD.¹⁴ According to current guidelines for the treatment of frail elderly patients, including those with advanced-stage CKD, a less aggressive glycemic target was used, namely HbA1c between 7.5 and 8%.^{14,17} If glycemic control with linagliptin monotherapy was insufficient, patients were allowed to add basal insulin.

Assessments

Patients were visited at baseline (study entry and beginning of the treatment with linagliptin), and after 2, 8, and 14 months from the beginning of the treatment with linagliptin. The efficacy of linagliptin in ensuring glycemic control was evaluated based on the changes in plasma glucose levels from baseline to 2, 8, and 14 months. At each time point, three measurements of plasma glucose were made: before taking any food (fasting plasma glucose), then 2 h after breakfast and 2 h after lunch (postprandial plasma glucose). HbA1c levels were also measured at each study visit.

Adherence to treatment was assessed during a face-to-face interview of each patient with a psychologist at baseline and after 14 months, using a modified version of the fouritem, self-reported Morisky medication adherence scale.²⁹ A total score of 0 indicates high adherence, 1-2 medium adherence, and 3-4 low adherence.

Patient satisfaction with linagliptin was assessed at baseline and after 14 months by using the validated Italian version of the *diabetes treatment satisfaction questionnaire* (DTSQ).^{30,31} The DTSQ questionnaire includes 8 items, 6 of which (items 1, 4, 5, 6, 7 and 8) are summed up in a single score ranging from 0 (very dissatisfied) to 36 (very satisfied). The remaining 2 items are treated individually and assess the perceived frequency of hypoglycemic and hyperglycemic episodes.

For the evaluation of safety and tolerability, patient reported adverse events were recorded. The frequency of hypoglycemic episodes was also recorded.

Statistical analysis

Categorical variables are presented as percentage and continuous variables as mean values \pm standard deviation (SD). Continuous variables were compared by Student's *t*-test or by Wilcoxon's test for non-parametric paired data. For all analyses statistical significance level was set at P values <0.05. Statistical analysis was performed using SAS software, version 9.3 (SAS Institute, Inc., Cary, NC, USA).

Results

Thirty patients [53.0% female, mean (\pm SD) age 70.2 (\pm 8.2) years] with type 2 diabetes and severe CKD were included in this study. Their baseline characteristics are shown in Table 1. The mean HbA1c level was 7.6% (\pm 0.3) and mean fasting blood glucose level was 173.9 (\pm 23.5) mg/dL. Four patients (13.3%) were on hemodialysis, 3 (10.0%) on peritoneal dialysis and 2 (6.7%) were transplant recipients. Three patients were lost to follow-up.

Over the 14 months of observation, mean blood glucose and HbA1c levels did not change significantly from baseline (Figure 1). Mean (\pm SD) HbA1c levels were 7.6% (\pm 0.2), 7.7%

(\pm 0.3), and 7.7% (\pm 0.3) at 2, 8 and 14 months, respectively. At the end of the study, the majority of patients (24/27, 88.9%) were able to maintain stable blood glucose levels and HbA1c values with linagliptin monotherapy, while 3 patients (11.1%) required the addition of basal insulin (glargine) to achieve and maintain glycemic values within the target.

Assessment of adherence to treatment based on the Morisky questionnaire showed that at baseline 67% of patients could be classified as highly adherent with insulin (score of 0), 30% as moderately adherent (score of 1-2) and 3% as poorly adherent (score of 3-4). After the switch to oral linagliptin, 85% of patients were found to be highly adherent, 15% were moderately adherent, while no patient wad classified as non-adherent (Figure 2A).

The switch to linagliptin was associated with a statistically significant increase from baseline in patient satisfaction with their treatment. At baseline, the mean (\pm SD) DTSQ score was 17.19 (\pm 3.44). After 14 months of treatment with linagliptin, the mean DTSQ score was 31.48 (\pm 2.71) (P<0.001) (Figure 2B).

Patient perception of high blood sugar levels (item 2 of DTSO questionnaire) was lower (even if not significant) with linagliptin in comparison to baseline (1.96±0.81 vs 2.33 ± 0.83). After the switch to oral linagliptin, patients also reported significantly less perception of low blood sugar levels (item 3 of DTSQ questionnaire) compared with baseline (1.48±0.58 vs 2.15±1.13, P<0.05). The treatment with linagliptin was well tolerated by our vulnerable patients. Nobody reported adverse events during the 14 months of observation, or interrupted treatment due to adverse events. In particular, there was no report of hypoglycemic events over the 14 months of treatment with linagliptin, while in the three months preceding the switch to linagliptin 5 patients (16.7%) experienced a hypoglycemic event during the treatment with insulin.

Discussion

This observational study in elderly diabetes patients with advanced CKD shows that the switch from basal insulin to oral linagliptin (5 mg once daily) was well tolerated and allowed patients to maintain, for more than 1 year, fairly stable plasma glucose levels and to keep HbA1c levels within the target values of 7.5%-8.0% recommended for frail, older subjects. The majority of patients (88.9%) achieved this degree of glycemic control with linagliptin alone. The addition of basal insulin to linagliptin was needed only in a minority of patients. Notably, the switch to linagliptin was associated to a decrease of frequency of hypoglycemia, as well as better compliance with





Table 1. Demographic and baseline characteristics (n=30).

Age, years	70.2±8.2 (51-83)
Sex, n (%) Female Male	16 (53.0%) 14 (47.0%)
BMI, kg/m ²	24.1±2.6 (19.4-28.8)
Plasma glucose level, mg/dL Before taking any food (FBG) 2 h after breakfast (PPG) 2 h after lunch (PPG)	173.9±23.5 197.4±25.7 206.8±28.8
HbA1c %	7.6±0.3
Patients with severe CKD, n (%) On hemodialysis On peritoneal dialysis Transplant recipients	4 (13.3) 3 (10.0) 2 (6.7)

Unless otherwise indicated, data are presented as mean values ± standard deviation (range). BMI, body mass index; FBG, fasting blood glucose; PPG, postprandial blood glucose; CKD, chronic kidney disease; HbA1c, glycated hemoglobin.

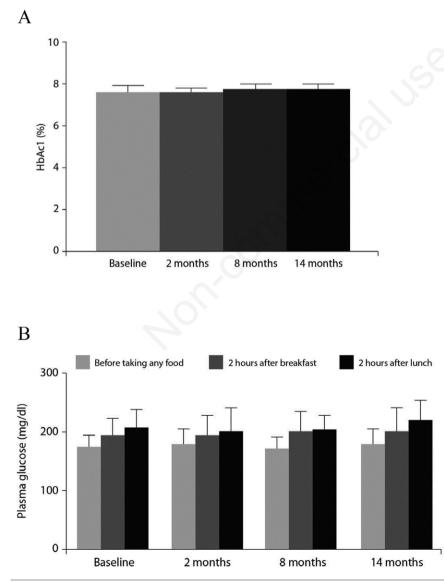


Figure 1. Glycemic control during treatment with linagliptin. A) Glycated hemoglobin (HbA1c) levels; B) plasma glucose levels.

treatment and significantly increased patient satisfaction with it.

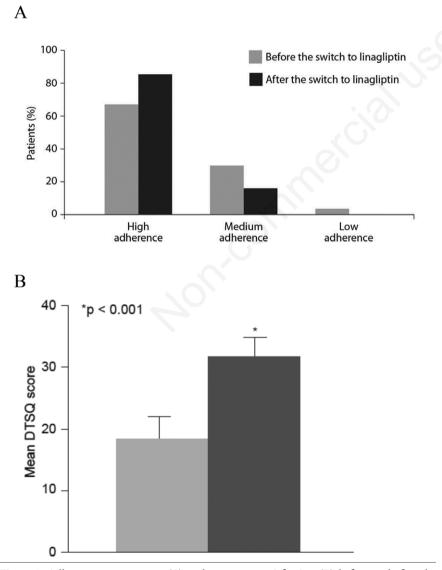
Currently, there is a general lack of randomized clinical trials investigating glucose-lowering treatments in older diabetes patients with advanced CKD, like those included in this study. Due to their favorable safety profile. especially in terms of reduced hypoglycemia, DPP-4 inhibitors are probably the only oral glucose-lowering agents for which some evidence from dedicated randomized clinical trials in patients aged ≥ 65 years and/or with moderate to severe renal impairment has been published over the last few years.^{3,19,32-40} One of these studies, a randomized, placebocontrolled trial in 133 patients with type 2 diabetes (HbA1c 7%-10%) and severe renal impairment (eGFR <30 mL/min per 1.73 m²) showed that adding linagliptin (5 mg/day) to existing background therapy resulted in a significantly greater reduction of HbA1c at 12 weeks³⁶ which was maintained at 1 year (P<0.0001 vs baseline). In linagliptin-treated patients the incidence of adverse events and severe hypoglycemia was similar to the placebo group. Of note, the effects on renal function were minimal with both placebo and linagliptin and numerically lower with linagliptin. A recent double-blind, randomized study, involving a 12-week placebo-controlled phase followed by a 40-week extension phase with glimepiride as active control, confirmed the efficacy and good tolerability of linagliptin 5 mg/day in type 2 diabetes patients with moderate to severe renal impairment (eGFR <60 mL/min per 1.73 m²).⁴⁰ After 52 weeks, mean reduction from baseline in HbA1c was -0.64% and -0.50% in the linagliptin and placebo/glimepiride groups, respectively. The incidence of adverse events, serious adverse events and adverse events leading to treatment discontinuation was numerically lower during treatment with linagliptin. Again renal function was not affected by 52 weeks of linagliptin treatment.

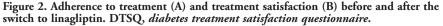
Consistent with previous findings from other studies, in our experience linagliptin was well tolerated for over 1 year. It is important to highlight that the treatment with linagliptin did not increase hypoglycemia in our population of patients with advanced CKD. It is well known that hypoglycemia is associated with significant morbidity and even mortality and is a major concern in the treatment of elderly diabetes patients who are particularly vulnerable to this complication.41-43 The presence of advanced CKD further contributes to hypoglycemic risk. A study estimating the rates of emergency hospitalization for adverse drug events in US adults aged ≥ 65 years found that insulins and oral hypoglycemic agents were, respectively, the second and the fourth medication classes most commonly implicated in emergency hospitalizations.44 A multi-centre

Italian retrospective analysis of the records from the emergency department due to hypoglycemia (n=3516) found, not surprisingly, that most events (94.0%) occurred in diabetes patients.⁴⁵ These patients were in treatment with insulin (49.8%), oral agents (31.4%), or a combination of both (15.1%). Notably, onethird of the patients required hospitalization. Diabetes treatment, older age and number of comorbidities were identified as risk factors for hospital admission. The mortality rate during hospitalization was 10%. Comparable results highlighting the burden of hypoglycemia to patients and the impact on resource use in Italy were reported also in a recent single-centre study.46

Suboptimal adherence to therapy, which

may reduce treatment effectiveness, is another concern in the management of elderly patients with diabetes. The observed increase from 67% to 85% in the proportion of patients reporting high treatment adherence after the switch to linagliptin is relevant, considering that our study population consisted of difficultto-treat patients. Several studies have shown an association between age, number and severity of complications, polypharmacy and frequency of daily dosing and poor compliance to antidiabetic treatment.47,48 A significant association between compliance and long-term glycemic control has also been reported by several authors.^{47,49} A recent analysis investigating whether self-reported medication adherence is predictive of future glycemic control found that







each one-point increase in baseline Morisky total score (worsening of adherence) was associated with a 0.16% increase in HbA1c levels measured 6 months later.⁵⁰

Patient-centered outcomes, including treatment satisfaction, are increasingly regarded as relevant measures for the evaluation of treatment effectiveness. The switch from injectable insulin to oral linagliptin was associated, perhaps not surprisingly, with a substantial (64.3%) and statistically significant improvement in the DTSQ score describing satisfaction with treatment. Other studies have reported lower satisfaction with the use of injectable antidiabetic therapy. According to the findings from a Dutch study investigating health-related quality of life (HROOL) and treatment satisfaction (DTSQ) in type 2 diabetes patients, insulin therapy, obesity and complications were associated with lower HRQOL, regardless of age and sex.⁵¹ A survey conducted among 630 diabetes patients also found that treatment satisfaction was lower in those taking insulin.52 According to this survey, other factors independently associated with lower treatment satisfaction were female gender, diabetes complications and poor adherence.52

The findings of this study cannot be generalized because of several limitations, including the observational, open-label design, the small sample size and the absence of a specific clinical evaluation of frailty. However, the present study describes a group of difficult-to-treat, real-world patients who closely resemble those typically encountered in daily clinical practice. This study may therefore provide useful, practice-oriented information on the use of linagliptin, the experience with which is still limited in elderly diabetes patients with impaired renal function.

Conclusions

This observational study evaluated the efficacy and safety of linagliptin 5 mg in elderly outpatients with type 2 diabetes and severe CKD previously treated with basal insulin. Linagliptin showed a favorable safety profile in this population. Compared with insulin, linagliptin achieved glycemic control similarly to insulin, with a lower risk of hypoglycemic events. Adherence to therapy and patient satisfaction, two key features of therapeutic success, were also improved by the switch to linagliptin. Therefore, linagliptin appears as a valid option for the individualized management of elderly patients with diabetes and advanced CKD. However well designed, long-term studies are needed to fully establish the role of linagliptin in the management of elderly diabetes patients with renal impairment.



References

- 1. Gregorio F, Evangelisti L, Gesuita A, et al. Prevalenza di diabete noto in una popolazione del Centro Italia. MeDia 2004;4:209-16. [Article in Italian].
- 2. Soe K, Sacerdote A, Karam J, Bahtiyar G. Management of type 2 diabetes mellitus in the elderly. Maturitas 2011;70:151-9.
- Barnett AH, Huisman H, Jones R, et al. Linagliptin for patients aged 70 years or older with type 2 diabetes inadequately controlled with common antidiabetes treatments: a randomized, double-blind, placebocontrolled trial. Lancet 2013;382:1413-23.
- Boemi M, Candido R, Felace F, et al. Le monografie degli annali AMD 2011. Focus su: Anziani con diabete. Available from: http://www.aemmedi.it/files/pdf/Annali%20A nziani%20web.pdf Accessed: June 23, 2016.
- 5. Gregorio F. Il trattamento antidiabetico nell'anziano: scelte difficili per una popolazione in crescita. Scripta Medica 2000;3:243-52. [Article in Italian].
- Kirkman MS, Briscoe VJ, Clark N, et al. Diabetes in older adults. Diabetes Care 2012;35:2650-64.
- Pyram R, Kansara A, Banerji MA, Loney-Hutchinson L. Chronic kidney disease and diabetes. Maturitas 2012;71:94-103.
- Alsahli M, Gerich JE. Hypoglycemia in patients with diabetes and renal disease. J Clin Med 2015; 4:948-64.
- 9. Frier BM, Schernthaner G, Heller SR. Hypoglycemia and cardiovascular risks. Diabetes Care 2011;34:S132-7.
- Hahr AJ, Molitch ME. Management of diabetes mellitus in patients with chronic kidney disease. Clin Diabetes Endocrinol 2015;1:2.
- Perkovic V, Heerspink HL, Chalmers J, et al. Intensive glucose control improves kidney outcomes in patients with type 2 diabetes. Kidney Int 2013;83:517-23.
- Haneda M, Morikawa A. Which hypoglycaemic agents to use in type 2 diabetic subjects with CKD and how? Nephrol Dial Transplant 2009;24:338-41.
- Abaterusso C, Lupo A, Ortalda V, et al. Treating elderly people with diabetes and stages 3 and 4 chronic kidney disease. Clin J Am Soc Nephrol 2008;3:1185-94.
- Associazione Medici Diabetologi (AMD); Società Italiana di Diabetologi (SID). Standard italiani per la cura del diabete mellito 2016. Available from: www.standarditaliani.it Accessed: June 23, 2016.
- 15. American Diabetes Association. Glycemic targets. Diabetes Care 2015;38:S33-40.
- 16. Sinclair A, Morley JE, Rodriguez-Manas L, et al. Diabetes mellitus in older people: position statement on behalf of the International Association of Gerontology

- 17. Felace G, Boemi M, Bollati P, et al. La personalizzazione della terapia farmacologica nel diabete di tipo 2: l'algoritmo terapeutico per l'anziano fragile. Giorn AMD 2013;16:92-7. [Article in Italian].
- Karagiannis T, Paschos P, Paletas K, et al. Dipeptidyl peptidase-4 inhibitors for treatment of type 2 diabetes mellitus in the clinical setting: systematic review and meta-analysis. BMJ 2012;344: e1369.
- Barzilai N, Guo H, Mahoney EM, et al. Efficacy and tolerability of sitagliptin monotherapy in elderly patients with type 2 diabetes: a randomized, double-blind, placebo-controlled trial. Curr Med Res Opin 2011;27:1049-58.
- 20. Scheen AJ. DPP-4 inhibitors in the management of type 2 diabetes: a critical review of head-to-head trials. Diabetes Metab 2012;38:89-101.
- 21. European Medicines Agency (EMA). Summary of product characteristics: Trajenta. Available from: http://www.ema.europa.eu/ docs/en_GB/document_library/EPAR_-_Product_Information/human/002110/WC5 00115745.pdf Accessed: June 23, 2016.
- 22. Graefe-Mody U, Rose P, Retlich S, et al. Pharmacokinetics of linagliptin in subjects with hepatic impairment. Br J Clin Pharmacol 2012;74:75-85.
- 23. Retlich S, Duval V, Graefe-Mody U, et al. Population pharmacokinetics and pharmacodynamics of linagliptin in patients with type 2 diabetes mellitus. Clin Pharmacokinet 2015;54:737-50.
- 24. Del Prato S, Barnett AH, Huisman H, et al. Effect of linagliptin monotherapy on glycaemic control and markers of -cell function in patients with inadequately controlled type 2 diabetes: a randomized controlled trial. Diabetes Obes Metab 2011;13: 258-67.
- 25. Gomis R, Espadero RM, Jones R, et al. Efficacy and safety of initial combination therapy with linagliptin and pioglitazone in patients with inadequately controlled type 2 diabetes: a randomized, doubleblind, placebo-controlled study. Diabetes Obes Metab 2011;13:653-61.
- 26. Taskinen MR, Rosenstock J, Tamminen I, et al. Safety and efficacy of linagliptin as addon therapy to metformin in patients with type 2 diabetes: a randomized, double-blind, placebo-controlled study. Diabetes Obes Metab 2011;13:65-74.
- 27. Owens DR, Swallow R, Dugi KA, Woerle HJ. Efficacy and safety of linagliptin in persons with type 2 diabetes inadequately controlled by a combination of metformin

- 28. Gallwitz B, Rosenstock J, Rauch T, et al. 2year efficacy and safety of linagliptin compared with glimepiride in patients with type 2 diabetes inadequately controlled on metformin: a randomised, double-blind, noninferiority trial. Lancet 2012;380:475-83.
- 29. Morisky DE, Green LW, Levine DM. Concurrent and predictive validity of a self-reported measure of medication adherence. Med Care 1986;24:67-74.
- 30. Bradley C. Diabetes treatment satisfaction questionnaire. In: Bradley C, ed. Handbook of psychology and diabetes. Chur: Harwood Academic Publishers; 1994.
- Nicolucci A, Giorgino A, Cucinotta D, et al. Validation of the Italian version of the WHO-Well-Being Questionnaire (WHO-WBQ) and the WHO-Diabetes Treatment Satisfaction Questionnaire (WHO-DTSQ). Diab Nutr Metab 2004;17:235-43.
- 32. Chan JCN, Scott R, Arjona Ferreira JC, et al. Safety and efficacy of sitagliptin in patients with type 2 diabetes and chronic renal insufficiency. Diabetes Obes Metab 2008;10:545-55.
- 33. Lukashevich V, Schweizer A, Shao Q, et al. Safety and efficacy of vildagliptin versus placebo in patients with type 2 diabetes and moderate or severe renal impairment: a prospective 24-week randomized placebo-controlled trial. Diabetes Obes Metab 2011;13:947-54.
- 34. Nowicki M, Rychlik I, Haller H, et al. Saxagliptin improves glycaemic control and is well tolerated in patients with type 2 diabetes mellitus and renal impairment. Diabetes Obes Metab 2011;13:523-32.
- 35. Strain DW, Lukashevich V, Kahny W, et al. Individualized treatment targets for elderly patients with type 2 diabetes using vildagliptin add-on or lone therapy (INTERVAL): a 24 week, randomized, double-blind, placebo-controlled study. Lancet 2013;382:409-16.
- McGill JB, Sloan L, Newman J, et al. Longterm efficacy and safety of linagliptin in patients with type 2 diabetes and severe renal impairment. Diabetes Care 2013;36: 237-44.
- 37. McGill JB, Barnett AH, Lewin AJ, et al. Linagliptin added to sulphonylurea in uncontrolled type 2 diabetes patients with moderate-to-severe renal impairment. Diab Vasc Dis Res 2014;11:34-40.
- 38. Cheng D, Fei Y, Liu Y, et al. Efficacy and safety of dipeptidyl peptidase-4 inhibitors in type 2 diabetes mellitus patients with moderate to severe renal impairment: a systematic review and meta-analysis. PLoS ONE 2014;9:e111543.
- 39. Schernthaner G, Barnett AH, Patel S, et al. Safety and efficacy of the dipeptidyl pepti-



dase-4 inhibitor linagliptin in elderly patients with type 2 diabetes: a comprehensive analysis of data from 1331 individuals aged \geq 65 years. Diabetes Obes Metab 2014;16:1078-86.

- 40. Laakso M, Rosenstock J, Groop PH, et al. Treatment with the dipeptidyl peptidase-4 inhibitor linagliptin or placebo followed by glimepiride in patients with type 2 diabetes with moderate to severe renal impairment: a 52-week, randomized, double-blind clinical trial. Diabetes Care 2015;38:e15-7.
- 41. Seaquist ER, Anderson J, Childs B, et al. Hypoglycemia and diabetes: a report of a workgroup of the American Diabetes Association and the Endocrine Society. Diabetes Care 2013;36:1384-95.
- 42. Pilotto A, Noale M, Maggi S et al. Hypoglycemia Is Independently Associated with Multidimensional Impairment in Elderly Diabetic Patients. Biomed Res Int 2014 2014:906103.

- 43. Maggi S, Noale M, Pilotto A, et al. Metabolic Working Group. The METABOL-IC Study: Multidimensional assessment of health and functional status in older patients with type 2 diabetes taking oral antidiabetic treatment. Diabetes Metab 2013;39:236-43.
- 44. Budnitz DS, Lovegrove MC, Shehab N, et al. Emergency hospitalization for adverse drug events in older Americans. N Engl J Med 2011;365:2002-12.
- 45. Marchesini G, Veronese G, Forlani G, et al. The management of severe hypoglycemia by the emergency system: the HYPOTHE-SIS study. Nutr Metab Cardiovasc Dis 2014;24:1181-8.
- 46. Salutini E, Bianchi C, Santini M, et al. Access to emergency room for hypoglycaemia in people with diabetes. Diabetes Metab Res Rev 2015;31:745-51.
- 47. Guillausseau PJ. Influence of oral antidiabetic drugs compliance on metabolic control in type 2 diabetes. A survey in

general practice. Diabetes Metab 2003; 29:79-81.

- Noale M, Veronese N, Cavallo Perin P et al. Polypharmacy in elderly patients with type 2 diabetes receiving oral antidiabetic treatment. Acta Diabetol 2016;53:323-30.
- Rhee MK, Slocum W, Ziemer DC, et al. Patient adherence improves glycemic control. Diabetes Educ 2005;31:240-50.
- Aikens JE, Piette JD. Longitudinal association between medication adherence and glycaemic control in type 2 diabetes. Diabet Med 2013;30:338-44.
- 51. Redekop WK, Koopmanschap MA, Stolk RP, et al. Health-related quality of life and treatment satisfaction in Dutch patients with type 2 diabetes. Diabetes Care 2002; 25:458-63.
- 52. Bidermann A, Noff E, Harris S, et al. Treatment satisfaction of diabetic patients: what are the contributing factors? Fam Pract 2009;26:102-8.